

#### THE GRAND PADMA RESORTS

located at near the Jazira point of the Padma bridge beside the Dhaka-Vanga express way. The resort contains with the extreme natural beauty Of the Padma riverside area.

The resorts will decorates with all the most exclusive features & recreation facilities. Along with all the facilities the grand Padma resort will be a must visiting place for recreation and relaxation from the city life.

Be ready to join with us.

A Project By





## Site Location


THE GRAND PADMA RESORTS located at near the Jazira point of the Padma bridge.

End of the south toll plaza of the Padma bridge the site located only 1 minute distance away. The Dhaka-Vanga new express way are directly passes the site.

THE GRAND PADMA RESORTS site is totally surrounded by the natural beauty of the countryside and have the natural breathe of the riverside air.

The transportation to the site is also through the Dhaka-Vanga expressway via the Padma bridge.

THE GRAND PADMA RESORTS experience you the most exclusive beauty scenario through the Padma river to country side.







#### 1. RESORT MAIN ENTRY

#### 2. TOWER BUILDING I

Guest Suite Facilities Admin Office Community Hall Party Center Restaurant

Indoor Game Facilities Store Facilities Parking Stuff Facilities

#### 3. DUPLEX VILLA

Grand Living Area Luxury Suites Inhouse Dining Mini Kitchen Mini Juice Bar Private Pool With Sun Deck Private Lawn

- 4. FRONT GARDEN
- 5. KID PLAY FIELD
- 6. BASKET BALL COURT 7. FOOTBALL FIELD
- 8. HANDBALL COURT
- 9. LIVE KITCHEN RESTAURANT
- 11. WATCH TOWER 12. JUICE BAR & DJ PARTY CENTRE
- 13. CENTRE SWIMING POOL & WATER-PARK
- 14. SUN DECK

#### 15. MAIN TOWER BUILDING

Suites Room Restaurant Indoor Play Zone Rooftop Swimming

Pool Movie Theater Bar Facilities Bar-b-q Restaurant Spa & Sauna . Massage Parlor Gym Stuff Facilities

16. GO - KART DRIVE WAY

17. POND FISHING



## RESORT ENTRANCE

NO FOSSIL FUEL POWERED VEHICLES WILL BE ALLOWED INSIDE THE RESORT, ALL THE KART WILL BE ELECTRICAL POWERED.

The resort development planning goes through a constructive approach where the guest vehicle will drop-up Infront of the entry tower entrance then they will park to the basement.

Inside of the resort will have the internal kart transport facilities for all the guest & their services. All the kart facilities will be eco friendly and self driven also.





# THE ENTRANCE TOWER

APPROXIMATE TOTAL BUILD AREA 7,10,000 SFT

#### THE GRAND PADMA RESORTS

Entrance tower will experience you a great aesthetics of modern architecture yet with very simplifying upon with the nature.

Mostly this tower will serve the public facilities of the resort with the following functionalities.

THE MAIN ENTRY

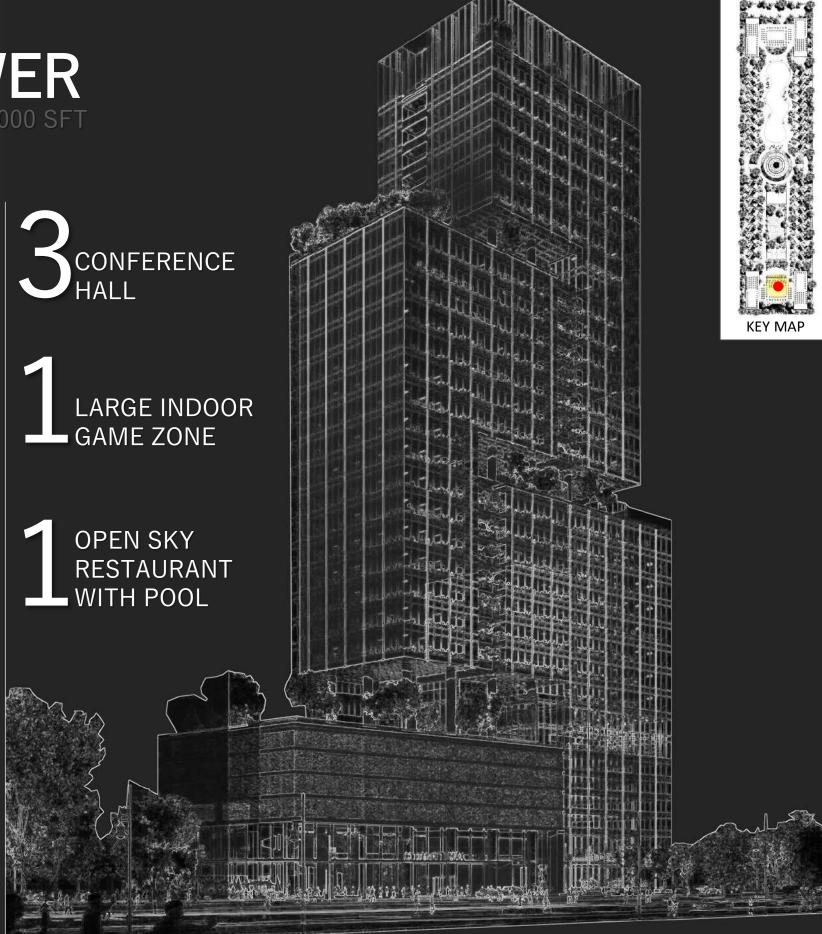
COMMUNITY


2 FUNCTION HALL

3 CONFERENCE HALL

PUBLIC RESTAURANTS

BASEMENTS FOR PARKING





# **ENTRANCE TOWER**

### THE GRAND PADMA RESORTS

Entrance tower will also serve the guest suite facilities along with the stuff accommodation. The tower considering as a five star hotel facilities with all other indoor outdoor resort recreational and refreshment features availability.

25 PROPOSED 19 GUEST FLOOR

DEDICATED PUBLIC FLOOR

OPEN SKY RESTAURANT FOR GUEST

SERVICE FLOOR

SPA, SAUNA, MASSAGE & GYM CENTRE

## **OUTDOOR PLAY GROUND**

THE GRAND PADMA RESORT gives dedicated play field for football, basketball & Volleyball. Open to all this dedicated play court will be surrounded by the natural green barrier.







## VOLLEYBALL















OUTDOOR
FOOTBALL, BASKETBALL, VOLLEYBALL, WATER
SLIDES, FISHING, GO-KART, SWING, CYCLING AND
OTHER FREE HAND GAMING ZONE





THE GRAND PADMA RESORT will have the idealistic and very organized planning for all age group of children in different indoor game zone or in the open ground so that they can spend the whole time with full of joy.



INDOOR BOWLING, BILLIARD, 3D VR, INDOOR CART, TABLE TENNIS, PLAY STATION GAMING, INDOOR ROCK CLIMBING, INDOOR SLIDES & BOARD GAMES













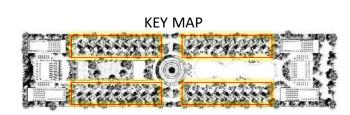
## THE RESORTS VILLA



AREA - 2800 SFT/VILLA



THE GRAND PADMA RESORT Will have 36 no's of duplex villa. These are ultra contemporary creations with sharp angular architecture, huge expanses of glass that showcase luxurious interior living spaces, and massive pool terraces filled with outdoor living spaces. It's the grand exterior of these homes that pulls our focus, worship and envy for today.



# THE RESORTS VILLA

We're going to tour stunning facades with chamfered overhangs under atmospheric perimeter lighting, palatial home entryways with towering front doors, and all of the glory that unfolds in the rear of these properties over exterior zoning for family, fun and entertaining.





GRAND LIVING AREA

3 LUXURY SUITES

DINING AREA

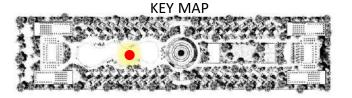
PRIVATE POOL

PRIVATE LAWN

PRIVATE DRINKS COUNTER

KEY MAP

## THE WATER PARK



#### THE GRAND PADMA RESORTS

are places where one can swim, splash, play and stay at any time of the year. Resort vacations are a great idea to bond with the family.

#### THE GRAND PADMA RESORTS

with water park amenities offer everything for a fun filled splashing time with the family. These resorts with aquatic facilities are a great idea for the young as well as for the young at heart. Water park resorts offer plenty of features and exciting water activities to ensure that your vacation is full of splashing fun under the sun.



ALONG WITH HAVING FUN ON THE RIDES, SLIDES AND IN THE POOL, ONE CAN LATER RELAX IN THEIR ROOMS OR SUITES AFTER A LONG DAY OF PLAY.







THE OPEN RESTAURANT

# THE COURTYARD PARTY CENTRE, LIVE KITCHEN &

## **DRINKS BAR**

THE GRAND PADMA RESORTS
Will have a center open
amphitheater where the
facilities for musical concert,
Drama or festival calibration
will be available.

The resort will have its open live kitchen & drinks bar at the opposite of the amphitheater where guest will allow to participate in cooking along with the renowned chefs.



# THE MAIN TOWER BUILDING

APPROXIMATE TOTAL BUILD AREA 6,10,000 SFT

25 PROPOSED FLOOR

1 GUEST FLOOR

8 SERVICE FLOOR

SPA, SAUNA, MASSAGE & GYM CENTRE

3 OPEN SKY
RESTAURANT
FOR GUEST

2 FUNCTION HALL

PUB HOUSE

3conference

15 CORPORATE MEETING ROOM

LARGE INDOOR
GAME ZONE

2 3D MOVIE THEATER

1 HELIPAD







# **THANKS**

DISCLAIMER: INFORMATION CONTAINED IN THIS BROCHURE IS SUBJECTED TO CHANGE. THE MEASUREMENTS ARE APPROXIMATE ILLUSTRATIONS PROVIDED ARE ONLY TO FACILITATE PRESERVATION. ALL RIGHTS RESERVED & DEVELOPER HAS THE RIGHT TO CHANGE AND ALTER THE PROJECT AS PER COMPANY POLICY OR AUTHORITY APPROVAL OR FOR THE IMPROVEMENT OF THE PROJECT.